Tikrit University

College of Nursing

Basic Nursing Sciences



First Year - 2023-2024

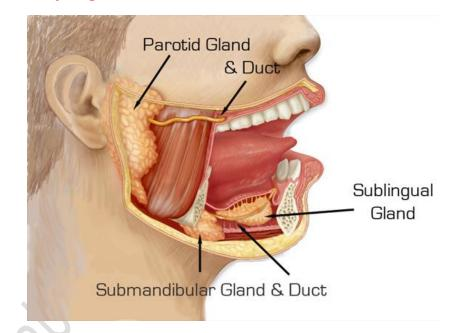
Anatomy

accessory organs OF GIT:

 ${\it Prof.Dr.\ Abdul-Jabbar\ Al-Samarrae}$

The accessory organs OF GIT:

- ❖ the Salivary glands
 - 1- Parotid
 - 2- Submandibular
 - 3- Sublingual
- They open by ducts into oral cavity



1- Parotid

• Located just in front of and below each ear.





Normal inflamed

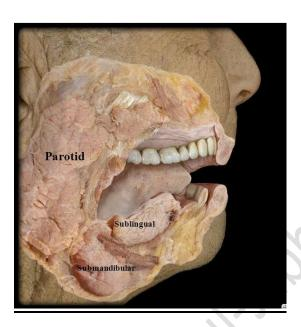
2- submandibular

• located under the lower jaw



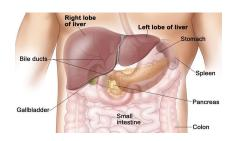
3- sublingual

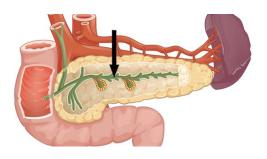
located under the tongue



pancreas

- is located behind the stomach in the upper left abdomen
- ☑ Has exocrine part produce enzymes





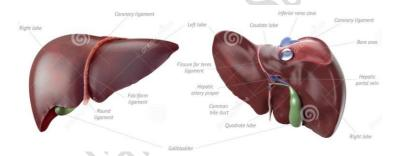
❖ Liver and gallbladder

❖ <u>Liver:</u>

- O It lies under the diaphragm
- O It occupies mainly in right hypochondrium
- Weight: average 1500 g.
- O make and secrete bile



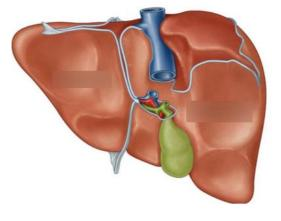
- O liver has four lobes:
 - 1. right lobe
 - 2. left lobe
 - 3. Caudate lobe
 - 4. Quadrate lobe



❖ Gallbladder

Location

- Location In the gallbladder fossa of the liver.
- Pear-shaped organ
- stores and releases bile in duodenum



4